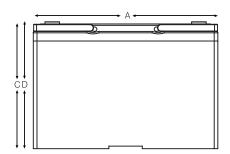


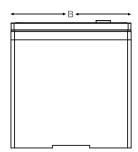
# **Light Traction Bloc Batteries**

# G06-12-076

(12V 85Ah @ 5hr)

Eternity Technologies valve regulated lead-acid batteries for the light traction market. With an innovative Gel-technology and maintenance free design, Eternity Technology Gel Bloc batteries are compatible with all universal cyclic applications.





## **Electrical Specifications**

Voltage	12V		
80% DOD Voltage Cutoff	11.2V		
Self Discharge	Less than 3% per month (20°C/68°F)		
Charge Temperature	Min: -10°C (14°F) / Max: 50°C (122°F)		
Discharge Temperature**	Min: -40°C (-40°F) / Max: 50°C (122°F)		
Storage	Min: -20°C (-4°F) / Max: 60°C (140°F)		

Amp Hours (AH)							
20 HR	10 HR	5HR	3HR	2HR	1HR		
94	88	85	79	74	64		

 $<sup>^{\</sup>star\star} \, \text{CAUTION:} \, \text{Depths of discharge, operating voltages and currents, when designing systems for use at the property of the designing of the property of the property of the designing of the property of the proper$ maximum temperatures, will vary.

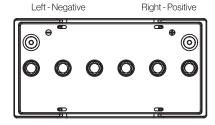
#### **Mechanical Specifications**

Industry Reference	31			
Length (A)	13 in	329 mm		
Width (B)	6.7 in	170mm		
Height (C)	8.1 in	205mm		
Height (D)	8.1 in	207mm		
Weight	71 lbs	32 kgs		
Terminal (Opt'l)*	M8			
Cell(s)	6			
Electrolyte	Gel			
Terminal Torque Nm	8			

NOTE: There is a tolerance of +/-2%.







#### **Features**

Maintenance-free bloc batteries in Gel technology (no topping up during lifetime)

Good high current performance for extreme operating conditions

High-class patented safety valve

700 cycles (DIN EN 60254-1) (IEC 254-1)

Valve-regulated lead-acid battery

Recyclable

Long cycle life

Low self discharge rate allows for up to 2 years shelf life

Classified as a non-spillable battery is not restricted for transportation by:

- Air (IATA/ICAO provision 67)
- Ground (STB, DOT-CFR-HMR49)
- Water (IMDG amendment 27)

### **Applications**

Electric vehicles

Wheelchairs

Cleaning machines

Electric working platforms

Universal for multiple cyclic applications

### **Compliant with**

EN60254-1&2 & IEC254-1/2 ISO 7176-25 SAE J 1495









<sup>\*</sup> Including A-Terminal

# **Charging profile**

**IU Charging**  $I = min. 12\% C_5 max. 18\% C_5$ 

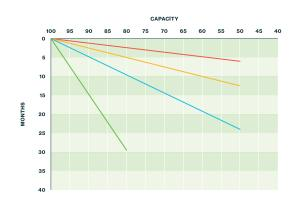
U = 2.4 V per cell

 $I_1 = min. 12\% C_5 max. 18\% C_5$ **IUI Charging** 

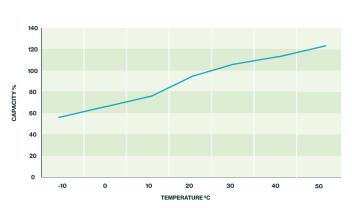
 $U = 2.35 \, \text{V} \, \text{per cell}$ 

 $I_2 = 1.5 \% C_5$  for max. 4 hours

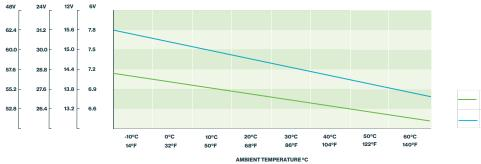
### Self discharge at different temperatures



### Capacity vs. temperature



### Relation between charging, voltage and temperature



# CYCLEUSE

## Storage: Determine the state of charge

